CMPSH-3CG

SURFACE MOUNT DUAL, COMMON CATHODE SILICON SCHOTTKY DIODES



www.centralsemi.com

DESCRIPTION:

The CENTRAL SEMICONDUCTOR CMPSH-3CG is a dual, common cathode Silicon Schottky diode designed for surface mount fast switching applications requiring a low forward voltage drop.

MARKING CODE: DB2G



• Device is *Halogen Free* by design

MAXIMUM RATINGS: (T _A =25°C)	SYMBOL		UNITS
Peak Repetitive Reverse Voltage	V_{RRM}	30	V
Continuous Forward Current	ΙF	100	mA
Peak Repetitive Forward Current	IFRM	350	mA
Peak Forward Surge Current, tp=10ms	I _{FSM}	750	mA
Power Dissipation	P_{D}	350	mW
Operating and Storage Junction Temperature	T _J , T _{stg}	-65 to +150	°C
Thermal Resistance	Θ_{JA}	357	°C/W

ELECTRICAL CHARACTERISTICS PER DIODE: (T_A=25°C unless otherwise noted)

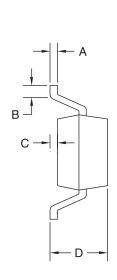
SYMBOL	TEST CONDITIONS	MIN	TYP	MAX	UNITS
I_{R}	V _R =25V		90	500	nA
I_{R}	V _R =25V, T _A =100°C		25	100	μΑ
BV_R	I _R =100μA	30			V
VF	I _F =2.0mA		0.29	0.33	V
VF	I _F =15mA		0.40	0.45	V
VF	I _F =100mA		0.74	1.00	V
C _T	V _R =1.0V, f=1.0MHz		7.0		pF
t _{rr}	$I_F=I_R=10$ mA, $I_{rr}=1.0$ mA, $R_L=100$ Ω			5.0	ns

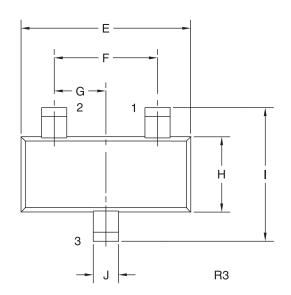
CMPSH-3CG

SURFACE MOUNT DUAL, COMMON CATHODE SILICON SCHOTTKY DIODES

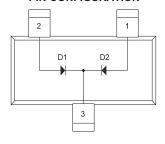


SOT-23 CASE - MECHANICAL OUTLINE





PIN CONFIGURATION



LEAD CODE:

- 1) Anode D2
- 2) Anode D1
- 3) Cathode D1, D2

MARKING CODE: DB2G

DIMENSIONS							
	INCHES		MILLIMETERS				
SYMBOL	MIN	MAX	MIN	MAX			
Α	0.003	0.007	0.08	0.18			
В	0.006	-	0.15	-			
С	-	0.005	-	0.13			
D	0.035	0.043	0.89	1.09			
E	0.110	0.120	2.80	3.05			
F	0.075		1.90				
G	0.037		0.95				
Н	0.047	0.055	1.19	1.40			
	0.083	0.098	2.10	2.49			
J	0.014	0.020	0.35	0.50			

SOT-23 (REV: R3)

R1 (27-January 2010)

OUTSTANDING SUPPORT AND SUPERIOR SERVICES



PRODUCT SUPPORT

Central's operations team provides the highest level of support to insure product is delivered on-time.

- Supply management (Customer portals)
- · Inventory bonding
- · Consolidated shipping options

- · Custom bar coding for shipments
- · Custom product packing

DESIGNER SUPPORT/SERVICES

Central's applications engineering team is ready to discuss your design challenges. Just ask.

- Free quick ship samples (2nd day air)
- Online technical data and parametric search
- SPICE models
- · Custom electrical curves
- Environmental regulation compliance
- · Customer specific screening
- · Up-screening capabilities

- · Special wafer diffusions
- · PbSn plating options
- Package details
- · Application notes
- · Application and design sample kits
- · Custom product and package development

CONTACT US

Corporate Headquarters & Customer Support Team

Central Semiconductor Corp. 145 Adams Avenue Hauppauge, NY 11788 USA Main Tel: (631) 435-1110

Main Fax: (631) 435-1824 Support Team Fax: (631) 435-3388

www.centralsemi.com

Worldwide Field Representatives: www.centralsemi.com/wwreps

Worldwide Distributors:

www.centralsemi.com/wwdistributors

For the latest version of Central Semiconductor's **LIMITATIONS AND DAMAGES DISCLAIMER**, which is part of Central's Standard Terms and Conditions of sale, visit: www.centralsemi.com/terms

www.centralsemi.com (000)