## Cree® XLamp® CXA1520 LED



### PRODUCT DESCRIPTION

The XLamp® CXA1520 LED is Cree's first High Density (HD) LED array, featuring a 9-mm optical source and enabling lighting manufacturers to create a new generation of products that delivers the same intensity and light quality as 39-W ceramic metal halide (CMH) at up to 50 percent lower power. The new HD class of CXA arrays provide unrivaled lumen density that can reduce system cost for the next generation of LED spotlights.

The CX Family LED Design Guide provides basic information on the requirements to use the CXA1520 LED successfully in luminaire designs.

### **FEATURES**

- Available in 4-step, 3-step and 2-step EasyWhite® bins at 2700 K, 3000 K, 3500 K, 4000 K and 5000 K CCT
- Available in ANSI white bins at 4000 K and 5000 K CCT
- Available in 70-, 80-, 90- and 93-minimum CRI options
- Forward voltage option: 36-V class
- 85 °C binning and characterization
- · Maximum drive current: 900 mA
- 115° viewing angle, uniform chromaticity profile
- · Top-side solder connections
- Thermocouple attach point
- NEMA SSL-3 2011 standard flux bins
- · RoHS and REACh compliant
- UL® recognized component (E349212)

### **TABLE OF CONTENTS**

Characteristics	2
Operating Limits	2
Flux Characteristics, EasyWhite® Order	
Codes and Bins	3
Flux Characteristics, ANSI White Order	
Codes and Bins	5
Relative Spectral Power Distribution	6
Electrical Characteristics	6
Relative Luminous Flux	7
Typical Spatial Distribution	8
Performance Groups - Brightness	8
Performance Groups - Chromaticity	9
Cree EasyWhite® Bins Plotted on the	
1931 CIE Color Space	11
Cree ANSI White Bins Plotted on the	
1931 CIE Color Space	12
Bin and Order Code Formats	13
Mechanical Dimensions	13
Thermal Design	14
Notes	15
Packaging	16





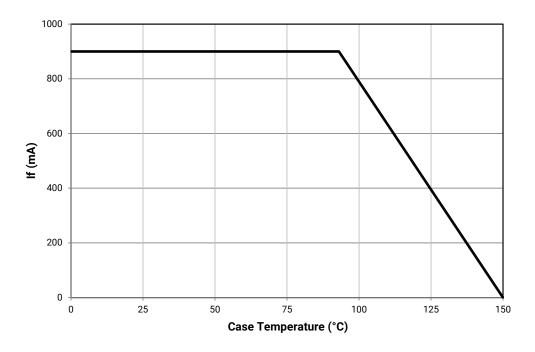
### **CHARACTERISTICS**

Characteristics	Unit	Minimum	Typical	Maximum
Viewing angle (FWHM)	degrees		115	
ESD withstand voltage (HBM per Mil-Std-883D)	V			8000
DC forward current	mA			900*
Reverse current	mA			0.1
Forward voltage (@ 500 mA, 85 °C)	V		35	
Forward voltage (@ 500 mA, 25 °C)	V			42

<sup>\*</sup> Refer to the Operating Limits section.

### **OPERATING LIMITS**

The maximum current rating of the CXA1520 is dependent on the case temperature (Tc) when the LED has reached thermal equilibrium under steady-state operation. The graph shown below assumes that the system design employs good thermal management (thermal interface material and heat sink) and may vary when poor thermal management is employed. Please refer to the Mechanical Dimensions section on page 13 for the location of the Tc measurement point.





### FLUX CHARACTERISTICS, EASYWHITE® ORDER CODES AND BINS (I<sub>F</sub> = 500 mA, T<sub>I</sub> = 85 °C)

The following table provides order codes for XLamp CXA1520 LEDs. For a complete description of the order code nomenclature, please see the Bin and Order Code Formats section (page 13).

Nominal	С	RI	Minin	num Lumino	ous Flux		2-Step		3-Step		4-Step			
CCT	Min	Тур	Group	Flux (lm) @ 85 °C	Flux (lm) @ 25 °C*	Group	Order Code	Group	Order Code	Group	Order Code			
			P2	1830	2028		CXA1520-0000- 000N00P250H				CXA1520-0000- 000N00P250F			
	70	75	P4	1965	2177	50H	CXA1520-0000- 000N00P450H			50F	CXA1520-0000- 000N00P450F			
			Q2	2100	2327		CXA1520-0000- 000N00Q250H				CXA1520-0000- 000N00Q250F			
5000 K			N4	1710	1895		CXA1520-0000- 000N0HN450H		CXA1520-0000- 000N0HN450G		CXA1520-0000- 000N0HN450F			
3000 K	80		P2	1830	2028	50H	CXA1520-0000- 000N0HP250H	50G	CXA1520-0000- 000N0HP250G	50F	CXA1520-0000- 000N0HP250F			
			P4	1965	2177		CXA1520-0000- 000N0HP450H		CXA1520-0000- 000N0HP450G		CXA1520-0000- 000N0HP450F			
	90 95	05	M4	1485	1645	50H	CXA1520-0000- 000N0UM450H	50G	CXA1520-0000- 000N0UM450G	50F	CXA1520-0000- 000N0UM450F			
		90	30	30	90	30	N2	1590	1762	3011	CXA1520-0000- 000N0UN250H	300	CXA1520-0000- 000N0UN250G	301
		N	N4	1710	1895		CXA1520-0000- 000N00N440H				CXA1520-0000- 000N00N440F			
	70	75	P2	1830	2028	40H	CXA1520-0000- 000N00P240H			40F	CXA1520-0000- 000N00P240F			
			P4	1965	2177		CXA1520-0000- 000N00P440H				CXA1520-0000- 000N00P440F			
4000 K			N2	1590	1762		CXA1520-0000- 000N0HN240H		CXA1520-0000- 000N0HN240G		CXA1520-0000- 000N0HN240F			
4000 K	80		N4	1710	1895	40H	CXA1520-0000- 000N0HN440H	40G	CXA1520-0000- 000N0HN440G	40F	CXA1520-0000- 000N0HN440F			
			P2	1830	2028		CXA1520-0000- 000N0HP240H		CXA1520-0000- 000N0HP240G		CXA1520-0000- 000N0HP240F			
	90	95	M2	1380	1587	40H	CXA1520-0000- 000N0UM240H	40G	CXA1520-0000- 000N0UM240G	40F	CXA1520-0000- 000N0UM240F			
	90	95	M4	1485	1645	4UH	CXA1520-0000- 000N0UM440H	40G	CXA1520-0000- 000N0UM440G	40F	CXA1520-0000- 000N0UM440F			
			N2	1590	1762		CXA1520-0000- 000N00N235H		CXA1520-0000- 000N00N235G		CXA1520-0000- 000N00N235F			
	80		N4	1710	1895	35H	CXA1520-0000- 000N00N435H	35G	CXA1520-0000- 000N00N435G	35F	CXA1520-0000- 000N00N435F			
3500 K			P2	1830	2028		CXA1520-0000- 000N00P235H		CXA1520-0000- 000N00P235G		CXA1520-0000- 000N00P235F			
	93	95	K4	1290	1484	2511	CXA1520-0000- 000N0YK435H	35G	CXA1520-0000- 000N0YK435G	2FF	CXA1520-0000- 000N0YK435F			
	93	95	M2	1380	1587	35H	CXA1520-0000- 000N0YM235H	336	CXA1520-0000- 000N0YM235G	35F	CXA1520-0000- 000N0YM235F			

#### Notes

- Cree maintains a tolerance of ±7% on flux and power measurements, ±0.005 on chromaticity (CCx, CCy) measurements and a tolerance of ±2 on CRI measurements. See the Measurements section (page 15).
- Cree XLamp CXA1520 LED order codes specify only a minimum flux bin and not a maximum. Cree may ship reels in flux bins higher than the minimum specified by the order code without advance notice. Shipments will always adhere to the chromaticity bin restrictions specified by the order code.
- \* Flux values @ 25 °C are calculated and for reference only.



### FLUX CHARACTERISTICS, EASYWHITE® ORDER CODES AND BINS (I<sub>F</sub> = 500 mA, T<sub>I</sub> = 85 °C) - CONTINUED

Nominal	CRI Nominal		Minimum Luminous Flux			2-Step		3-Step		4-Step							
CCT	Min	Тур	Group	Flux (lm) @ 85 °C	Flux (lm) @ 25 °C*	Group	Order Code	Group	Order Code	Group	Order Code						
	80		N2	1590	1762	30H	CXA1520-0000- 000N00N230H	30G	CXA1520-0000- 000N00N230G	30F	CXA1520-0000- 000N00N230F						
	80		N4	1710	1895	3011	CXA1520-0000- 000N00N430H	30G	CXA1520-0000- 000N00N430G	30F	CXA1520-0000- 000N00N430F						
3000 K	3000 K 93 95								K2	1200	1380		CXA1520-0000- 000N0YK230H		CXA1520-0000- 000N0YK230G		CXA1520-0000- 000N0YK230F
		95 K4	K4	1290	1484	1484 30H CXA1520-0000- 000N0YK430H CXA1520-0000- 000N0YM230H	30G	CXA1520-0000- 000N0YK430G	30H	CXA1520-0000- 000N0YK430F							
			M2	1380	1587				CXA1520-0000- 000N0YM230G		CXA1520-0000- 000N0YM230F						
	2700 K 93 95		M4	1485	1645		CXA1520-0000- 000N00M427H		CXA1520-0000- 000N00M427G		CXA1520-0000- 000N00M427F						
		80	80	80 N2 1500 1/62 2/H	CXA1520-0000- 000N00N227G	27F	CXA1520-0000- 000N00N227F										
2700 K			N4	1710	1895		CXA1520-0000- 000N00N427H		CXA1520-0000- 000N00N427G		CXA1520-0000- 000N00N427F						
		05	J4	1120	1288	27H	CXA1520-0000- 000N0YJ427H	270	CXA1520-0000- 000N0YJ427G	27F	CXA1520-0000- 000N0YJ427F						
		95	K2	1200	1380	2/Π	CXA1520-0000- 000N0YK227H	27G	27G	CXA1520-0000- 000N0YK227G	2/F	CXA1520-0000- 000N0YK227F					

#### Notes

- Cree maintains a tolerance of ±7% on flux and power measurements, ±0.005 on chromaticity (CCx, CCy) measurements and a tolerance of ±2 on CRI measurements. See the Measurements section (page 15).
- Cree XLamp CXA1520 LED order codes specify only a minimum flux bin and not a maximum. Cree may ship reels in flux bins higher than the minimum specified by the order code without advance notice. Shipments will always adhere to the chromaticity bin restrictions specified by the order code.
- \* Flux values @ 25 °C are calculated and for reference only.



### FLUX CHARACTERISTICS, ANSI WHITE ORDER CODES AND BINS (I<sub>F</sub> = 500 mA, T<sub>I</sub> = 85 °C)

The following table provides order codes for XLamp CXA1520 LEDs. For a complete description of the order code nomenclature, please see the Bin and Order Code Formats section (page 13).

Nominal	С	RI	М	inimum Luminous	Flux				
CCT	Min Typ Group Flux (Im) Flux (Im) Chromaticity Regions @ 85 °C @ 25 °C*		Chromaticity Regions	Order Code					
			P2	1830	2028		CXA1520-0000-000N00P20E3		
	70	75	P4	1965	2177	3A0, 3B0, 3C0, 3D0, 50F	CXA1520-0000-000N00P40E3		
5000 K			Q2	2100	2327		CXA1520-0000-000N00Q20E3		
5000 K	80	80			N4	1710	1895		CXA1520-0000-000N0HN40E3
				P2	1830	2028	3A0, 3B0, 3C0, 3D0,50F	CXA1520-0000-000N0HP20E3	
			P4	1965	2177		CXA1520-0000-000N0HP40E3		
			N4	1710	1895		CXA1520-0000-000N00N40E5		
4000 K	4000 K 70	70 75	P2	1830	2028	5A0, 5B0, 5C0, 5D0, 40F	CXA1520-0000-000N00P20E5		
			P4	1965	2177		CXA1520-0000-000N00P40E5		

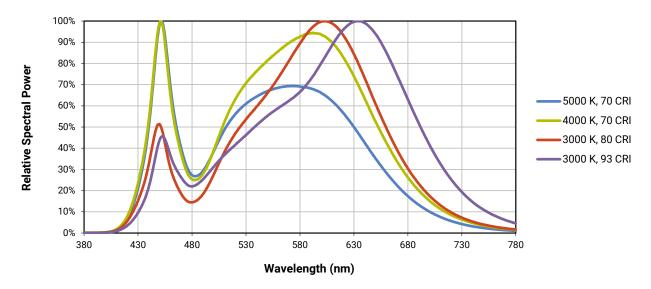
#### Notes

- Cree maintains a tolerance of ±7% on flux and power measurements, ±0.005 on chromaticity (CCx, CCy) measurements and a tolerance of ±2 on CRI measurements. See the Measurements section (page 15).
- Cree XLamp CXA1520 LED order codes specify only a minimum flux bin and not a maximum. Cree may ship reels in flux bins higher than the minimum specified by the order code without advance notice. Shipments will always adhere to the chromaticity bin restrictions specified by the order code.
- \* Flux values @ 25 °C are calculated and for reference only.



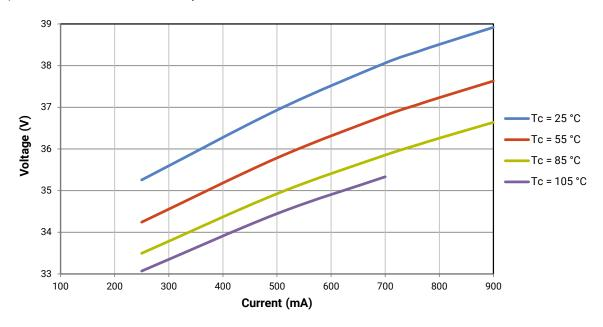
### **RELATIVE SPECTRAL POWER DISTRIBUTION**

The following graph is the result of a series of pulsed measurements at 500 mA and T<sub>1</sub> = 85 °C.



### **ELECTRICAL CHARACTERISTICS**

The following graph is the result of a series of steady-state measurements.



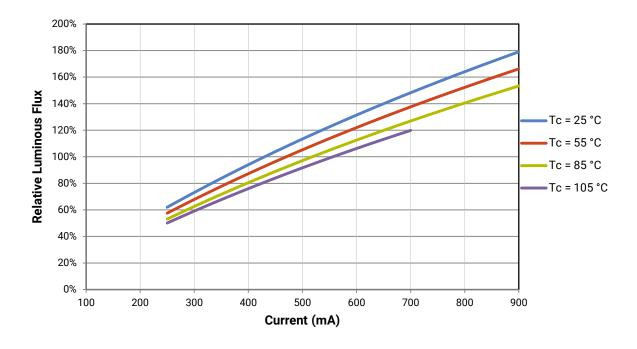


### **RELATIVE LUMINOUS FLUX**

The relative luminous flux values provided below are the ratio of:

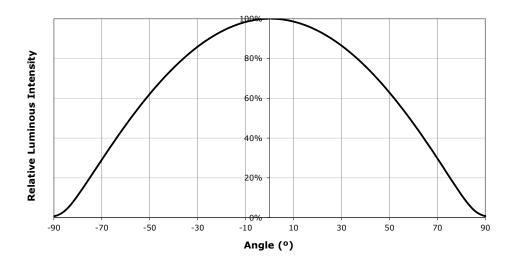
- · Measurements of CXA1520 at steady-state operation at the given conditions, divided by
- Flux measured during binning, which is a pulsed measurement at 500 mA at T<sub>1</sub> = 85 °C.

For example, at steady-state operation of Tc = 105 °C,  $I_F$  = 700 mA, the relative luminous flux ratio is 120% in the chart below. A CXA1520 LED that measures 2100 lm during binning will deliver 2520 lm (2100 \* 1.2) at steady-state operation of Tc = 105 °C,  $I_F$  = 700 mA.





### TYPICAL SPATIAL DISTRIBUTION



### PERFORMANCE GROUPS - BRIGHTNESS (I<sub>F</sub> = 500 mA, T<sub>J</sub> = 85 °C)

XLamp CXA1520 LEDs are tested for luminous flux and placed into one of the following bins.

Group Code	Minimum Luminous Flux	Maximum Luminous Flux
J2	1040	1120
J4	1120	1200
K2	1200	1290
K4	1290	1380
M2	1380	1485
M4	1485	1590
N2	1590	1710
N4	1710	1830
P2	1830	1965
P4	1965	2100
Q2	2100	2260
Q4	2260	2420



### PERFORMANCE GROUPS - CHROMATICITY (T<sub>1</sub> = 85 °C)

XLamp CXA1520 LEDs are tested for chromaticity and placed into one of the regions defined by the following bounding coordinates.

EasyWhite Color Temperatures - 2-Step							
Code	CCT	х	у				
		0.3429	0.3507				
50H	5000 K	0.3434	0.3571				
SUH	5000 K	0.3475	0.3604				
		0.3469	0.3539				
		0.3784	0.3741				
40H	4000 K	0.3804	0.3818				
4UH	4000 K	0.3867	0.3857				
		0.3844	0.3778				
	3500 K	0.4030	0.3857				
35H		0.4061	0.3941				
3311		0.4132	0.3976				
		0.4099	0.3890				
		0.4291	0.3973				
30H	3000 K	0.4333	0.4062				
ЗИП	3000 K	0.4395	0.4084				
		0.4351	0.3994				
		0.4528	0.4046				
27H	2700 K	0.4578	0.4138				
2/П	2700 K	0.4638	0.4152				
		0.4586	0.4060				

	EasyWhite Color Temperatures - 3-Step Ellipse									
Bin Code	сст	Cente	r Point	Major Axis	Minor Axis	Rotation Angle				
Bin Code	CCI	х	у	а	b	(°)				
50G	5000 K	0.3447	0.3553	0.00840	0.00312	65.0				
40G	4000 K	0.3818	0.3797	0.00939	0.00402	53.7				
35G	3500 K	0.4073	0.3917	0.00927	0.00414	54.0				
30G	3000 K	0.4338	0.4030	0.00834	0.00408	53.2				
27G	2700 K	0.4577	0.4099	0.00834	0.00420	48.5				



### PERFORMANCE GROUPS - CHROMATICITY ( $T_J = 85$ °C) - CONTINUED

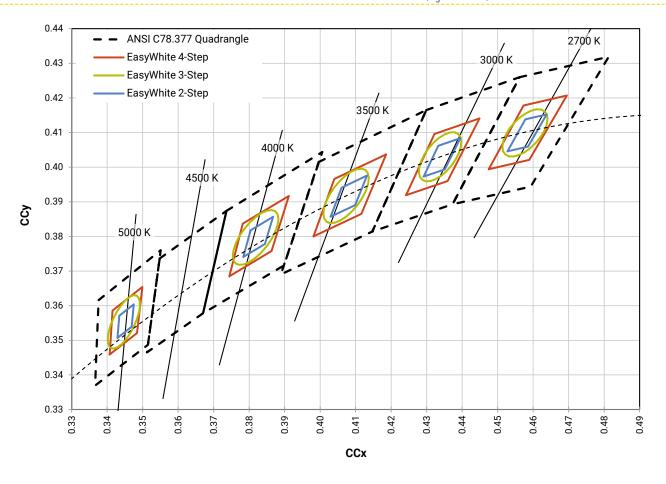
EasyWhite Color Temperatures - 4-Step							
Code	CCT	х	у				
		0.3407	0.3459				
50F	5000 K	0.3415	0.3586				
SUF	5000 K	0.3499	0.3654				
		0.3484	0.3521				
		0.3744	0.3685				
40F	4000 K	0.3782	0.3837				
40F	4000 K	0.3912	0.3917				
		0.3863	0.3758				
		0.3981	0.3800				
35F	3500 K	0.4040	0.3966				
335		0.4186	0.4037				
		0.4116	0.3865				
		0.4242	0.3919				
30F	3000 K	0.4322	0.4096				
30F	3000 K	0.4449	0.4141				
		0.4359	0.3960				
		0.4475	0.3994				
27F	2700 K	0.4573	0.4178				
2/F	2/00 K	0.4695	0.4207				
		0.4589	0.4021				

ANSI White Bins								
Code	ССТ	Bin Code	х	у				
			.3371	.3490				
		3A0	.3451	.3554				
		SAU	.3440	.3427				
			.3366	.3369				
			.3376	.3616				
	5000 K	3B0 3C0	.3463	.3687				
			.3451	.3554				
0E3			.3371	.3490				
UE3			.3463	.3687				
			.3551	.3760				
		300	.3533	.3620				
			.3451	.3554				
			.3451	.3554				
		200	.3533	.3620				
		3D0	.3515	.3487				
			.3440	.3427				

ANSI White Bins								
Code	ССТ	Bin Code	х	у				
			.3670	.3578				
		5A0	.3702	.3722				
		SAU	.3825	.3798				
			.3783	.3646				
			.3702	.3722				
	4000 K	5B0 5C0	.3736	.3874				
			.3869	.3958				
0E5			.3825	.3798				
UES			.3825	.3798				
			.3869	.3958				
		300	.4006	.4044				
			.3950	.3875				
			.3783	.3646				
		500	.3825	.3798				
		5D0	.3950	.3875				
			.3898	.3716				

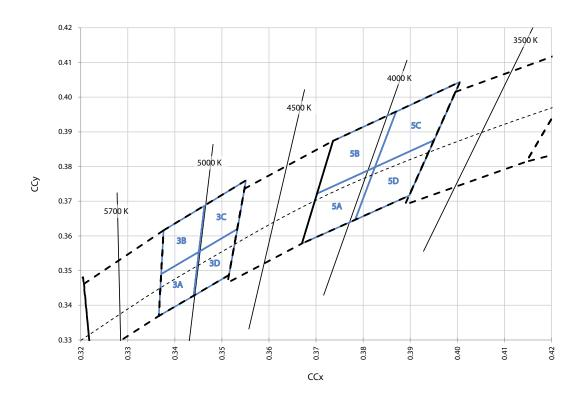
# CREE 🚓

### CREE EASYWHITE® BINS PLOTTED ON THE 1931 CIE COLOR SPACE (T, = 85 °C)





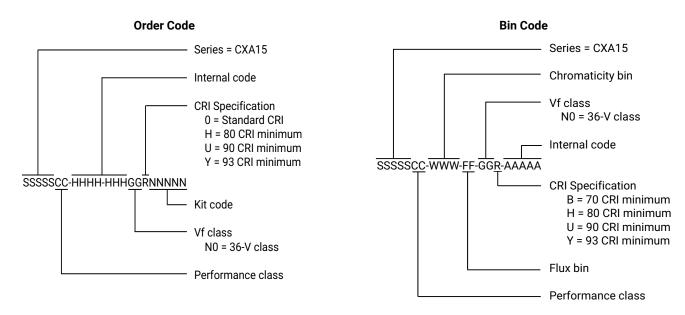
### CREE ANSI WHITE BINS PLOTTED ON THE 1931 CIE COLOR SPACE (T, = 85 °C)



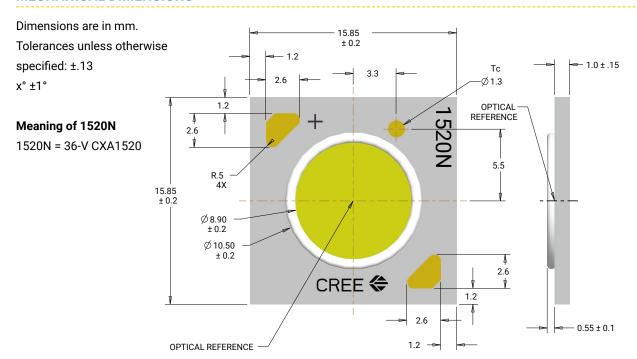


### **BIN AND ORDER CODE FORMATS**

Bin codes and order codes are configured as follows:



### **MECHANICAL DIMENSIONS**





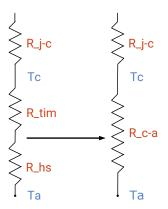
#### THERMAL DESIGN

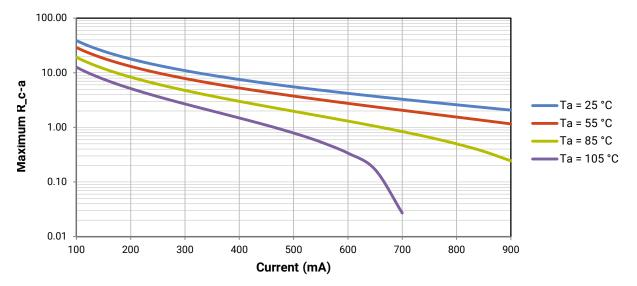
The CXA family of LED arrays can include over a hundred different LED die inside one package, and thus over a hundred different junction temperatures ( $T_J$ ). Cree has intentionally removed junction-temperature-based operating limits and replaced the commonplace maximum  $T_J$  calculations with maximum ratings based on forward current ( $I_F$ ) and case temperature (Tc). No additional calculations are required to ensure the CXA LED is being operated within its designed limits. Please refer to page 2 for the Operating Limit specification.

There is no need to calculate for  $T_J$  inside the package, as the thermal management design process, specifically from solder point ( $T_{SP}$ ) to ambient ( $T_a$ ), remains identical to any other LED component. For more information on thermal management of Cree XLamp LEDs, please refer to the Thermal Management application note. For CXA soldering recommendations and more information on thermal interface materials (TIM) and connection methods, please refer to the Cree XLamp CX Family LEDs soldering and handling document. The CX Family LED Design Guide provides basic information on the requirements to use Cree XLamp CXA LEDs successfully in luminaire designs.

To keep the CXA1520 LED at or below the maximum rated Tc, the case to ambient temperature thermal resistance (R\_c-a) must be at or below the maximum R\_c-a value shown on the following graph, depending on the operating environment. The y-axis in the graph is a base 10 logarithmic scale.

As the figure at right shows, the  $R_c$ -a value is the sum of the thermal resistance of the TIM ( $R_t$ ) plus the thermal resistance of the heat sink ( $R_t$ ).







#### **NOTES**

#### Measurements

The luminous flux, radiant power, chromaticity, forward voltage and CRI measurements in this document are binning specifications only and solely represent product measurements as of the date of shipment. These measurements will change over time based on a number of factors that are not within Cree's control and are not intended or provided as operational specifications for the products. Calculated values are provided for informational purposes only and are not intended as specifications.

### **Pre-Release Qualification Testing**

Please read the LED Reliability Overview for details of the qualification process Cree applies to ensure long-term reliability for XLamp LEDs and details of Cree's pre-release qualification testing for XLamp LEDs.

#### **Lumen Maintenance**

Cree now uses standardized IES LM-80-08 and TM-21-11 methods for collecting long-term data and extrapolating LED lumen maintenance. For information on the specific LM-80 data sets available for this LED, refer to the public LM-80 results document.

Please read the Long-Term Lumen Maintenance application note for more details on Cree's lumen maintenance testing and forecasting. Please read the Thermal Management application note for details on how thermal design, ambient temperature, and drive current affect the LED junction temperature.

### **RoHS Compliance**

The levels of RoHS restricted materials in this product are below the maximum concentration values (also referred to as the threshold limits) permitted for such substances, or are used in an exempted application, in accordance with EU Directive 2011/65/EC (RoHS2), as implemented January 2, 2013. RoHS Declarations for this product can be obtained from your Cree representative or from the Product Documentation sections of <a href="https://www.cree.com">www.cree.com</a>.

### **REACh Compliance**

REACh substances of very high concern (SVHCs) information is available for this product. Since the European Chemical Agency (ECHA) has published notice of their intent to frequently revise the SVHC listing for the foreseeable future, please contact a Cree representative to insure you get the most up-to-date REACh Declaration. REACh banned substance information (REACh Article 67) is also available upon request.

### **UL® Recognized Component**

Level 4 enclosure consideration. The LED package or a portion thereof has been investigated as a fire and electrical enclosure per ANSI/UL 8750.

### **Vision Advisory**

WARNING: Do not look at an exposed lamp in operation. Eye injury can result. For more information about LEDs and eye safety, please refer to the LED Eye Safety application note.



### **PACKAGING**

Cree CXA1520 LEDs are packaged in trays of 20. Five trays are sealed in an anti-static bag and placed inside a carton, for a total of 100 LEDs per carton. Each carton contains 100 LEDs from the same performance bin.

