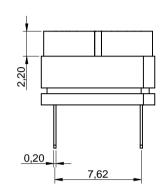
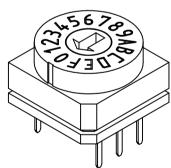
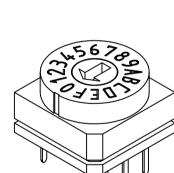
9,60 ±0,1 50 0,54 5,08

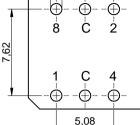
10.00







Ø 1,00



RECOMMENDED LAYOUT

TECHNICAL CHARACTERISTICS

SPECIFICATION

>Contact Rating:

Switching: 150mA, 24VDC Non-Switching: 400mA, 24VDC

>Contact Resistance:

Initial: 80mOHM max. After Life Test: 200mOHM max. >Insulation Resistance: min. 100MOHM at 250VDC >Dielectric Strength: 250VAC for 1 minute >Operating Force: 700g max. >Life cycle: 10.000 steps >Position: 16 >Actuator: Arrow type

MATERIAL

PA66 UL 94V-0, color light grey >Cover: >Base: PA66 UL 94V-0, color black

>Actuator: POM UL HB >Contact: Gold Plated >Terminal: Gold Plated

SOLDERING INFORMATION

>Terminal in THT version

>Wave soldering 260°C for 10 sec. max >Hand soldering at 350°C for 3 sec. max

WASHABLE DEFINITION

Please do not submerse washable products into water or cleaning agents or put them in locations exposed to water or liquids completely. When cleaning by hand (brushing), please do not use excessive force on our switch to avoid malfunction afterwards, because you could deform function relevant areas or you could damage sealing functions. Do not clean washable series immediately after soldering. The cleaning agent may be absorbed into the switch through respiration while the switch cools.

ENVIRONMENTAL

>Storage condition: -40°C ~ +85°C >Operation condition: -40°C ~ +85°C >Compliance: Lead Free, ROHS, Reach

PACKAGING INFORMATION

>Tube

Scale - 3:1

Part number	Color of Actuator	Position	Code
428 527 320 916	dark grey	16	Real Code
428 527 320 917	ivory	16	complement code

	•						
		U	1	2	4	8	
	0	•					0
	1	•	٠				1
	2	٠		٠			2
	3	•	٠	٠			3
l _ l	4	٠			٠		4
16 Position	5	٠	٠		٠		5
sit	6	•		٠	•		6
8	7	٠	٠	٠	٠		7
16	8	٠				٠	8
	9	•	٠			٠	9
	10	٠		٠		٠	Α
	11	٠	٠	٠		٠	В
	12	•			٠	٠	O
	13	٠	٠		•	٠	О
	14	•		•	•	•	Ε
	15	•	٠	•	•	•	F

	Co	mp	ne	nt (Coc	de	
		С	1	2	4	8	
	0	•	•	٠	٠	٠	0
	1	•		٠	٠	٠	1
	2	٠	٠		٠	٠	2
	3	٠			٠	٠	3
	4	٠	٠	٠		٠	4
16 Position	5	•		٠		٠	5
sit	6	٠	٠			٠	6
8	7	٠				٠	7
16	8	•	٠	٠	•		8
	9	•		٠	٠		9
	10	•	٠		•		Α
	11	•			•		В
	12	•	•	٠			С
	13	•		٠			D
	14	•	•				Е
	15	•					F

This electronic component is designed and developed with the intention for use in general electronics equipments.

Before incorporating the components into any equipments in the field such as aerospace, aviation, nuclear control, submarine, transportation, (automotive control, train control, ship control), transportation signal. disaster prevention, medical, public information network etc. where higher safety and reliability are especially required or if there is possibility of direct damage or injury to human body. Wurth Elektronik must be asked for a written approval.

In addition, even electronic component in general electronic equipments, when used in electrical circuits that require high safety, reliability functions or performance, the sufficient reliability evaluation-check for the safety must be performed before by the user before usage.

n	Projection WÜRTH ELEKTRONIK			GENERAL TOLERANCE			Basic material					
				.x = +/- 0.2 .xx = +/- 0.15								
ι,						Date	Name	DESCRIPTION	NC			
ity					Drawn	09-11-05	Jelisarow					
					Checked	09-11-05	Hsu	WS-ROTV Rotary Switch 10x10mm, 16 position, THT version				n
	d	revised MatchCode	14-07-25	AL								
	С	Washable Definition	14-03-05	DaF	WE	Würth Ele	ktronik	Scale	3:1	Position		SIZE
s,	b	new contact rating	12-02-02	WJ	/eiCan\ Valui Elekti		KUOIIK					-
he	а	warning text	11-09-30	WJ	CAD eiCan			Drawing No. 42852732091x				A4
	REV	FILE	DATE	BY	EDV NO 42852732091x.dft			System :Solid Edge V20				