Features/Benefits

- Variety of actuators and terminations
- Panel mount tabs available
- Epoxy terminal seal—compatible with bottom-wash cleaning
- RoHS compliant

Typical Applications

- Test & measurement equipment
- Telecommunications
- Computer & peripherals





Specifications

CONTACT RATING: B contact material: 0.4 VA max. @ 20 V AC or DC max. Q contact material: 6 AMPS @ 120 V AC or 28 V DC, 3 AMPS @ 250 V AC. See page I-16 for additional ratings.

- ELECTRICAL LIFE: 100,000 make-and-break cycles at full load on models with B, K or P contact material; 40,000 cycles on models with G, Q, L, M, S or R contact material.
- CONTACT RESISTANCE: Below 10 m Ω typ. initial @ 2-4 V DC, 100 mA, for both silver and gold plated contacts. INSULATION RESISTANCE: 10⁹ Ω min.

INSULATION RESISTANCE: $10^{\circ} \Omega$ min.

DIELECTRIC STRENGTH: 1,000 Vrms min. @ sea level.

OPERATING TEMPERATURE: -30°C to 65°C SOLDERABILITY: Per MIL-STD-202F method 208D, or

EIA RS-186E method 9 (1 hour steam aging).

Materials

CASE: diallyl phthalate (DAP), (UL 94V-0). ACTUATOR: Nylon, black, standard.

HOUSING: Stainless steel.

SWITCH SUPPORT: Brass or steel, matte-tin plated.

END CONTACTS: B contact material: Copper alloy, with gold plate over nickel plate. Q contact material: Coin silver, silver plated. See page I-16 for additional contact materials.

CENTER CONTACT & ALL TERMINALS: B contact material: Copper alloy, with gold plate over nickel plate. Q contact material: Copper alloy, silver plated. See page I-16 for additional contact materials.

TERMINAL SEAL: Epoxy. Refer to Soldering and Cleaning in Technical Data chapter

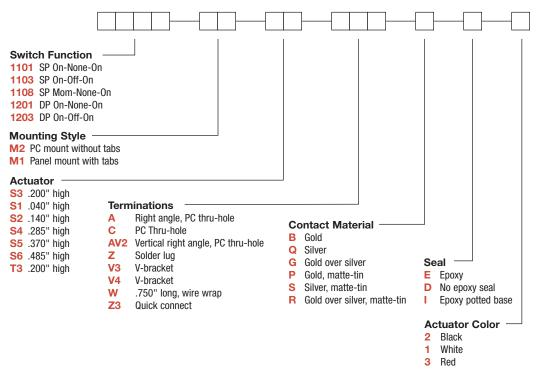
NOTE: Any models supplied with Q, B, G, P, S or R contact material are RoHS compliant.

NOTE: Specifications and materials listed above are for switches with standard options.

For information on specific and custom switches, consult Customer Service Center.

Build-A-Switch

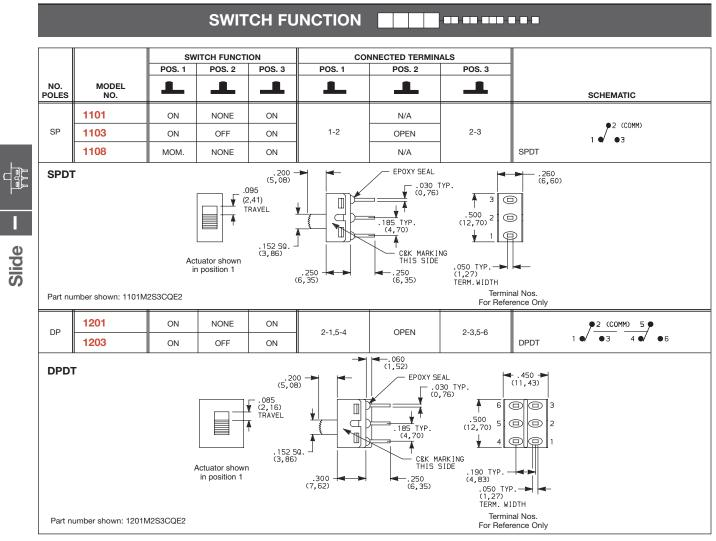
To order, simply select desired option from each category and place in the appropriate box. Available options are shown and described on pages I–12 through I–16. For additional options not shown in catalog, consult Customer Service Center. All models have epoxy terminal seal and are compatible with all "bottom-wash" PCB cleaning methods.





www.ck-components.com

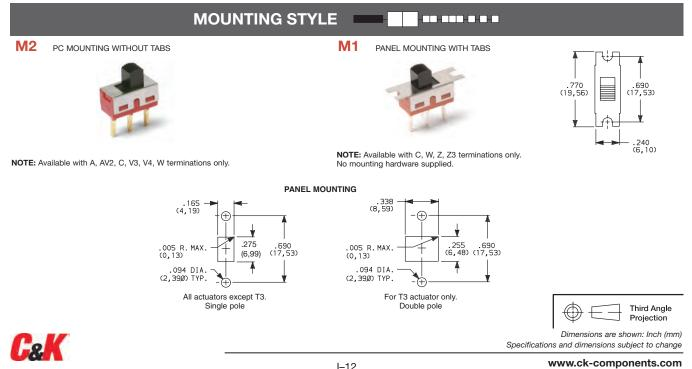
Slide



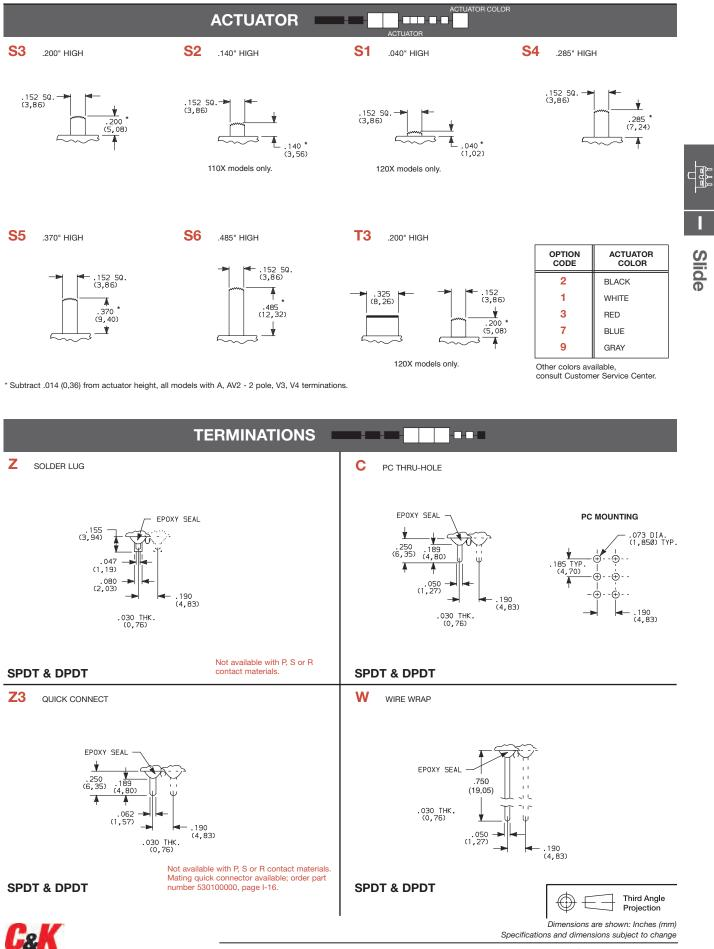
MOM. = Momentary

1

All models cRUs with all options when ordered with G, Q, S or R contact material.



1



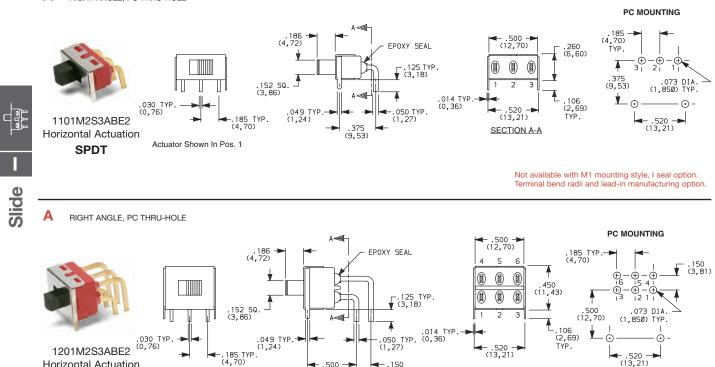
www.ck-components.com

L

TERMINATIONS

Α RIGHT ANGLE, PC THRU-HOLE

Slide



.150 (3,81)

SECTION A-A

Not available with M1 mounting style, I seal option. Terminal bend radii and lead-in manufacturing option.

- .520 -(13,21)



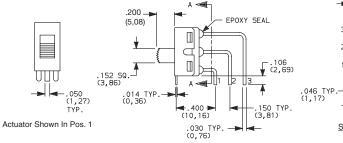
Actuator Shown In Pos. 1



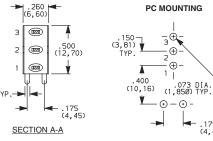
Horizontal Actuation

DPDT

1101M2S3AV2BE2 Vertical Actuation SPDT

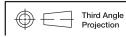


- .500 -(12,70)



Not available with M1 mounting style, I seal option. Terminal bend radii and lead-in manufacturing option.

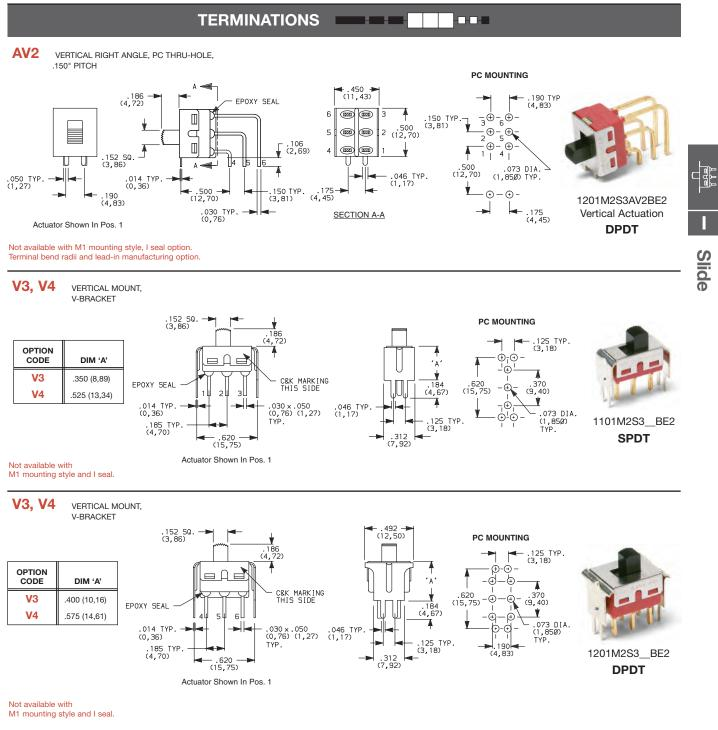
.175 (4,45)



Dimensions are shown: Inch (mm) Specifications and dimensions subject to change



1





Dimensions are shown: Inches (mm) Specifications and dimensions subject to change

C&K

T

| |

www.ck-components.com

L

CONTACT MATERIAL

OPTION CODE	CONTACT MATERIAL	TERMINAL PLATING	RATINGS	
В	GOLD 1	GOLD ³	LOW LEVEL/	
Р	0015	MATTE-TIN 6		0.4 VA MAX. @ 20 V AC OR DC MAX.
Q	SILVER 4,5	GOLD ³	POWER	6 AMPS @ 120 V AC OR 28 V DC; 3 AMPS @ 250 V AC.
S	SILVEN 1,0	MATTE-TIN ⁶	FOWEN	0 AVIES & 120 V AC ON 20 V DO, 3 AVIES & 200 V AC.
G	GOLD OVER	GOLD ³	LOW LEVEL/DRY	0 4 VA MAX @ 20 V AC OR DC MAX OR 6 AMPS @ 120 V AC OR
R	SILVER ^{2,3}	MATTE-TIN ⁶	CIRCUIT OR POWER	0.4 MAX. 28 V DC; 3 AMPS @ 250 V AC.

* Note: See Technical Data section of this catalog for RoHS compliant and compatible definitions and specifications.

¹ CONTACTS & TERMINALS: Copper alloy, with gold plate over nickel plate.

- ² END CONTACTS: Coin silver, with gold plate over nickel plate.
- ³ CENTER CONTACTS & ALL TERMINALS: Copper alloy, with gold plate
- over nickel plate.
- ⁴ END CONTACTS: Coin silver, silver plated.
- ⁵ CENTER CONTACT & ALL TERMINALS: Copper alloy, silver plated.
- ⁶ TERMINALS: Copper alloy, with matte-tin over nickel plate.

NOTE: Any models supplied with Q, B, G, P, S or R contact material are RoHS compliant.

All models **cNus** with all options when ordered with G, Q, S or R contact material.

B contact material standard with all terminations except C, Z, Z3..

Q contact material standard with C, Z, Z3 terminations.

P, S or R contact materials not available with Z, Z3 terminations.



AVAILABLE HARDWARE

Fits Z3 Termination female connector



PART NO. 530100000 Available in loose pieces.

G&K



Dimensions are shown: Inch (mm) Specifications and dimensions subject to change

www.ck-components.com